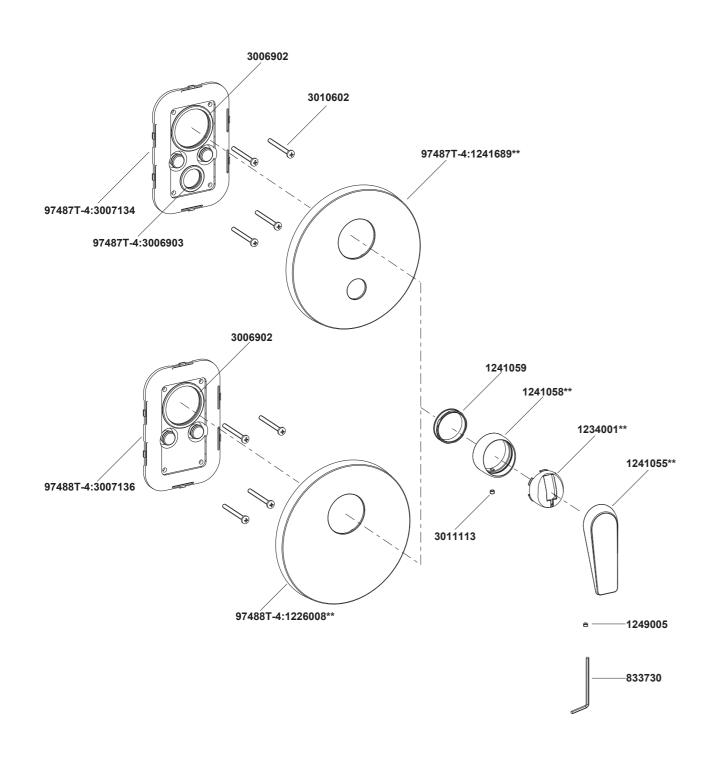


AVID

97487T-4 40mm Recessed Bath Shower Trim 97488T-4 40mm Recessed Shower Trim



KOHLER INSTALLATION INSTRUCTIONS

97487T-4 40mm Recessed Bath Shower Trim 97488T-4 40mm Recessed Shower Trim

BEFORE YOU BEGIN

All information is based on the latest product information available at the time of publication. Kohler Co. reserves the right to make changes in product characteristics, packaging, or availability at any time without notice.

Please leave these instructions for the consumer. They contain important information.

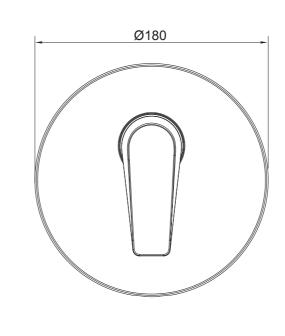
NOTES:

1. Flush the water supply pipes thoroughly to remove debris. 2. Do not remove the plastic guard from the valve body until instructed to. 3. Install valve 882* according to the rough-in dimensions of 97487T-4, install valve 880* according to the

rough-in dimensions of 97488T-4.

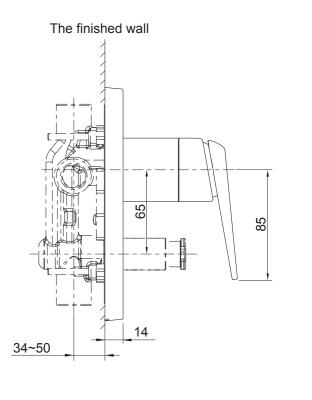
4. All installations should comply with the relevant requirements of AS/NZS 3500.

ROUGH-IN DIMENSIONS

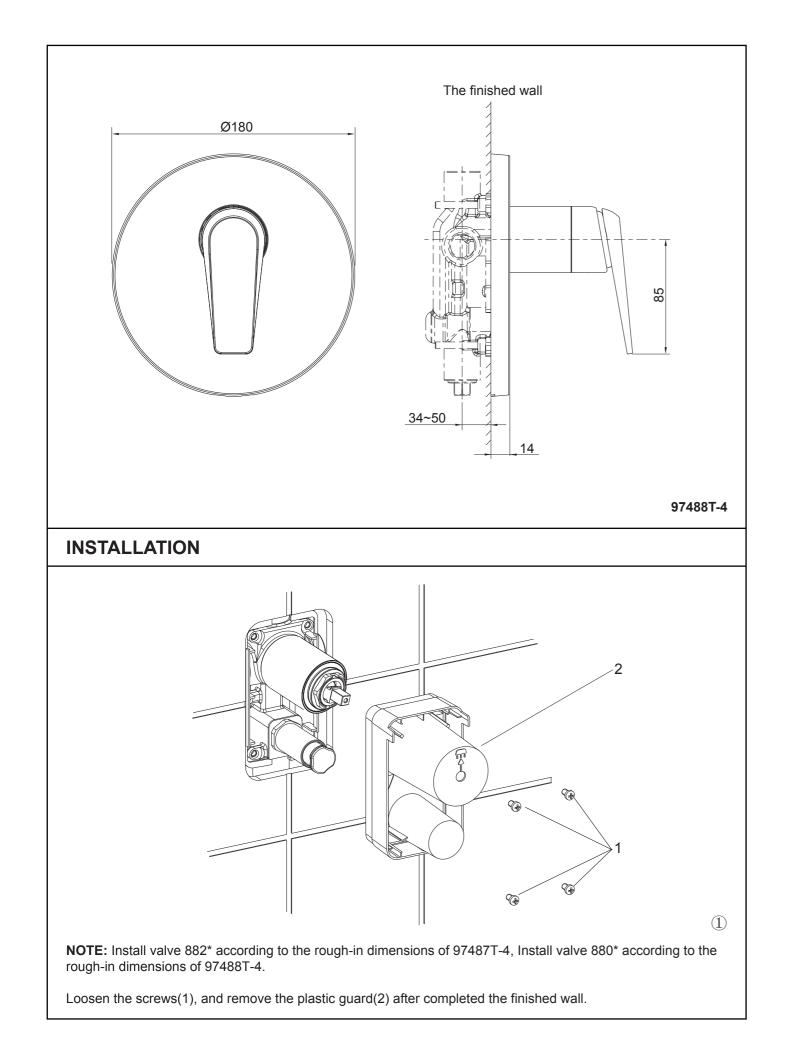


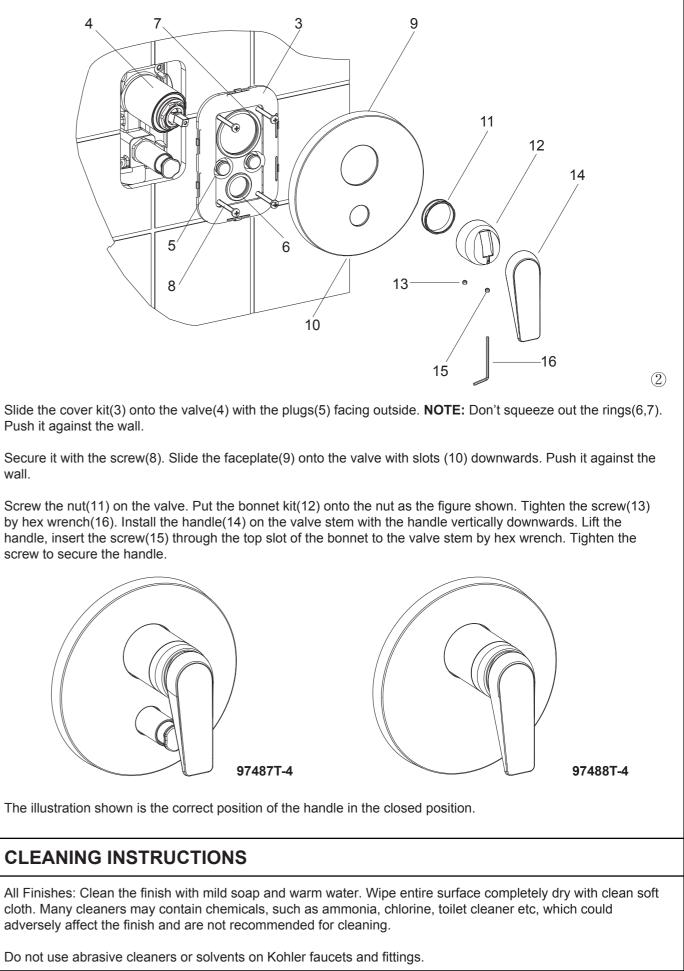
Color code must be specified when ordering. NOTE: For all Asia pacific regions (excluding China) add SP (SPxxxxxx) in front of the part number when ordering.





97487T-4

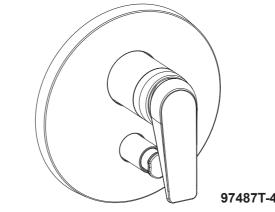




Push it against the wall.

wall.

screw to secure the handle.



CLEANING INSTRUCTIONS

2