Sphere



Description

Sphere Easy Height Rimless Wall-Hung Toilet Suite

Product Code SPH-354

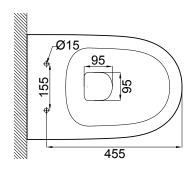


Features

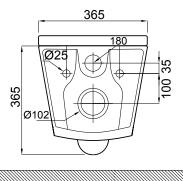
- Dimensions W365 x H403 x D520 mm
- Wall-hung.
- Toilet suite includes soft close seat and lid, in-wall cistern and dual-flush plate.
 Fixing bracket also included.
- Easy clean rimless design. Space saving size.
- Pair with our round or rectangle flush plates, available in White, Chrome High Gloss, Chrome Matt, or Black.
- Steel frame in-wall cistern has adjustable dual flush valve and height frame.
- Vitreous china with Nano Glaze. Glazed box rim and trap.
- 6/3 litre flush distribution.
- 3 Star WELS rating.

Technical Drawings

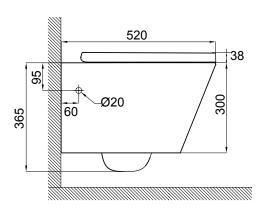
Top



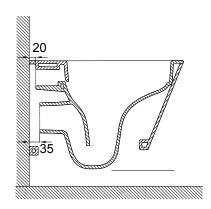
Back Section



Side



Side Section



Notes

Drawing indicates the technical measurement only and is not a reflection of how the product will look. Sizes approximate. All drawings in millimeters.



+64 3 343 0969

In-Wall Cistern



Description

In-Wall Cistern with Steel Frame

Product Code 3D1.1004

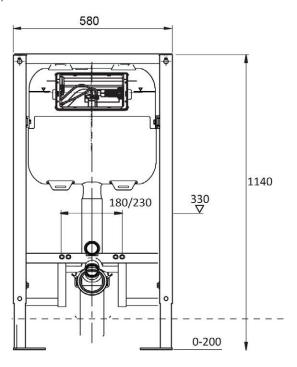


Features

- Dimensions W580 x H1140 x D110 mm
- Steel frame for use with wall-hung toilets.
- To fit into 90mm walls. The fully framed cistern has adjustable height and comes complete with 100mm water outlet.
- Adjustable dual flush valve and height frame.
- Pair with our round or rectangle flush plates, available in White, Chrome High Gloss, Chrome Matt, or Black (sold separately).
- 4 Star WELS rating.

Technical Drawings

Top



Side



Notes

Drawing indicates the technical measurement only and is not a reflection of how the product will look. Sizes approximate. All drawings in millimeters.



Flush Plates



Description

Round Flush Plates, White / Chrome High Gloss / Chrome Matt / Black

Product Code

3D1.1106 / 3D1.1010 / 3D1.1008 / K5130-23

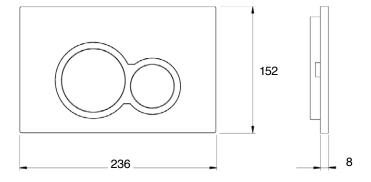


Features

- Dimensions W236 x H152 x D8 mm
- Round flush plates for in-wall cisterns
- Available in White, Chrome High Gloss, Chrome Matt or Black

Technical Drawings

Front Side



Notes

Drawing indicates the technical measurement only and is not a reflection of how the product will look. Sizes approximate. All drawings in millimeters.



Flush Plates



Description

Rectangle Flush Plates, White / Chrome High Gloss / Chrome Matt / Black

Product Code

3D1.1009 / 3D1.1010 / 3D1.1011 / K5131-23

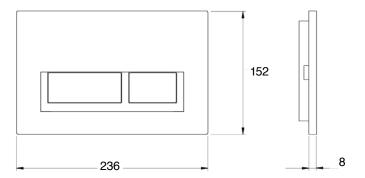


Features

- Dimensions W236 x H152 x D8 mm
- Rectangle flush plates for in-wall cisterns
- Available in White, Chrome High Gloss, Chrome Matt or Black

Technical Drawings

Front Side



Notes

Drawing indicates the technical measurement only and is not a reflection of how the product will look. Sizes approximate. All drawings in millimeters.



+64 3 343 0969