SHOWER



Saniplus®

Saniplus® is a high capacity unit that will enable you to install a full bathroom. Its durable motor will enable long term and reliable running.



WHY CHOOSE THIS PRODUCT?

Neat and functional design

Can connect a toilet, basin, shower and bath tub Quiet technology

Large tank capacity

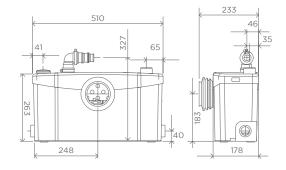
Factory pre-mounted non return valve (supplied)

Macerator needs minimum 4.5 L of unrestricted flush for optimal function

Can be equipped with Sanialarm (sold separately)

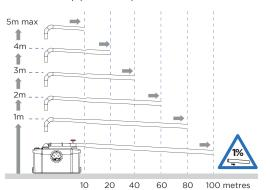
TECHNICAL CHARACTERISTICS

Discharge Pipework	20 mm
Motor Power	400 Watts
Voltages	220-240 V/50 Hz
Working Waste Water Temp	35°C
Product Weight	7.4 kg
Overall Measurements	510 x 263 x 178 mm
Inlet Pipework	40 mm
IP Rating	IP44

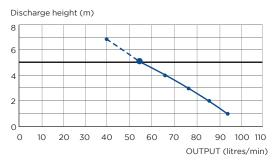


VERTICAL/HORIZONTAL PERFORMANCE

Increase size of horizontal run by one pipe size after 5m. All horizontal pipework requires a minimum of 1:100 fall.



FLOW RATE PERFORMANCE CHART





Made in France to the highest standards, needs to be installed by a licensed plumber