SPECIFICATION SHEET

Brookfield Slim 900mm, 2 Drawer Wall Vanity



Features

- Wall Hung
- Full Extension Soft Close Drawers
- Negative detail finger pull
- Cabinet: White - 2-pack Urethane on MRF Colour - Laminate Finish
- Dimensions: H700 x W900 x D350

Cabinet Options







Charred Elm 4372CE



Nordic Ash 4372NA



4372RN



Roasted Walnut Sweet Maple 4372SM

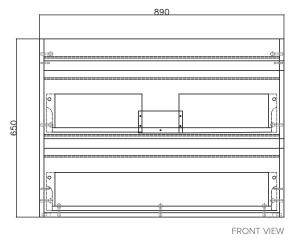


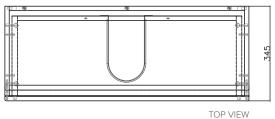
4372CA



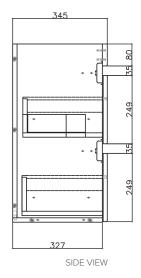
Californian Oak Winter Birch 4372WB

Technical Details





Note: All measurements shown are in millimetres. Sizes are nominal.





Head Office: 281 Heads Road, Wanganui Auckland Office: 525 Great South Road, Penrose, Auckland 06 349 0194 | 0800 728 662 www.newtech.co.nz

SPECIFICATION SHEET

Brookfield Slim 900mm Basin

StoneCast 900 Basin

H50 X W900 X D350

