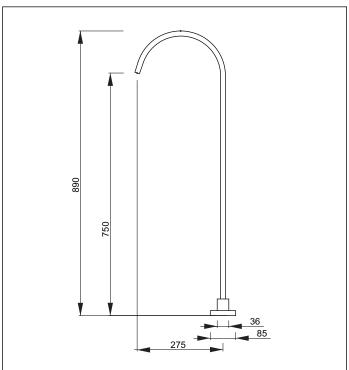

Aquatica

Floor Mounted Bath Filler Square







Finish: Chrome

Water Outlet: Aerator


Water Inlet: 1/2" BSP Female

Mounting hardware: Brass tube spigot with grub screw locking mechanism

Installation Hole: Minimum: 36mm Ø **Cover:** 85mm diameter x 15mm thick

Reach: 275mm

Height: 890mm (750mm at Aerator)



Recommended Operational Pressure Range: 150 - 600 kPa Maximum Operating Temp: 80°C Never to Exceed: 1000 kPa



