

COMPONENTS_{TM}

Features

WALL MOUNT DUAL HANDLES - LEVER

77981T-4

- · Brass construction
- · Durable KOHLER finishes resist corrosion and tarnishing
- · Lever handle(s)
- · Coordinate with your choice of Components spouts for a personalized design (spout sold seperately)
- · Includes escutcheon

Codes/Applicable Standards

Specified model meets or exceeds the following

· AS NZS 3718-2005

Installation Notes

Install this product according to the installation guide.





Specified Models

SKU	Description	Color/Finish
77981T-4	Components Wall Mount Dual Handles - Lever	CP: Polished Chrome, BN: Brushed Nickel, BL: Matte Black*

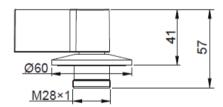
Note: For a full range of color finishes in your market please contact your local Kohler representative.

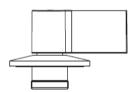
Required Accessories

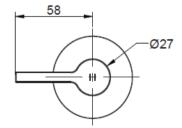
28139T-DR	Dual Handle Inwall Valve	N/A
23888T-ND	Components Wall Mount Basin Spout - Ribbon	CP: Polished Chrome, BN: Brushed Nickel, BL: Matte Black*
23889T-ND	Components Wall Mount Basin Spout - Row	CP: Polished Chrome, BN: Brushed Nickel, BL: Matte Black*
23890T-ND	Components Wall Mount Basin Spout - Tube	CP: Polished Chrome, BN: Brushed Nickel, BL: Matte Black*

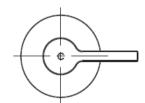
Product Diagram

Dimensions are approximate unit: mm









77981T-4

^{*}BL launch date to be announced, CP & BN available now